Waverley Borough Council survey results 2017
Your view on Taxi and Private Hire Conviction Policy and Safeguarding Training

Powered by SurveyMonkey

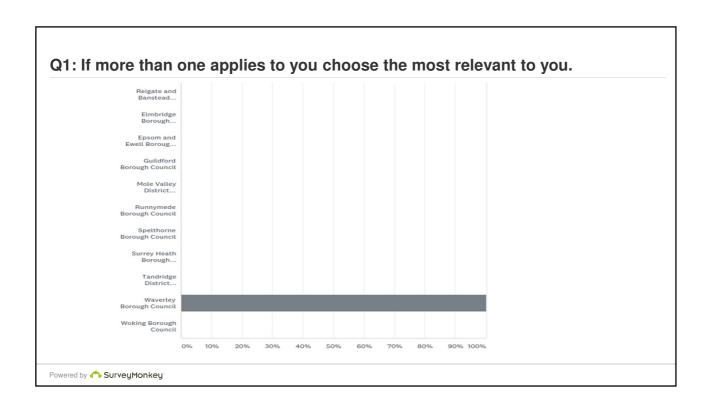
4

Total Responses

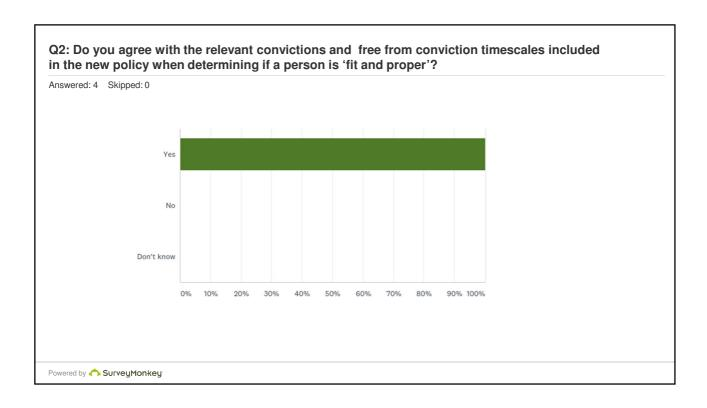
Date Created: Tuesday, June 27, 2017

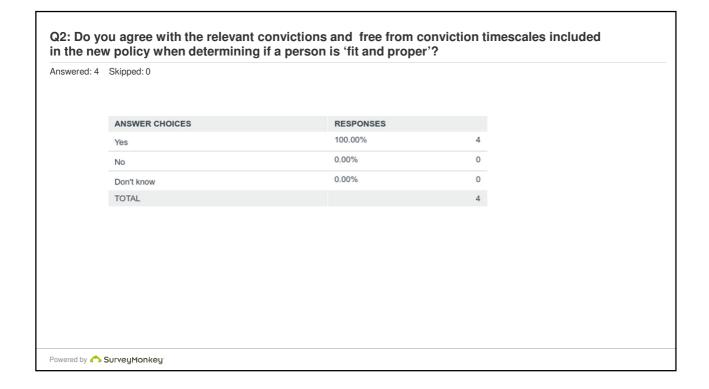
Complete Responses: 4

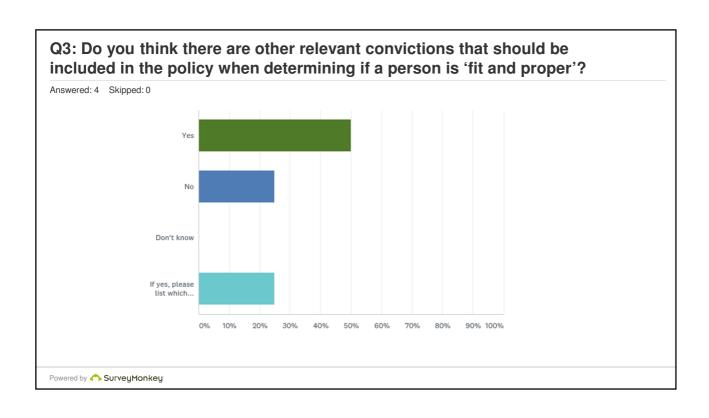
Powered by SurveyMonkey

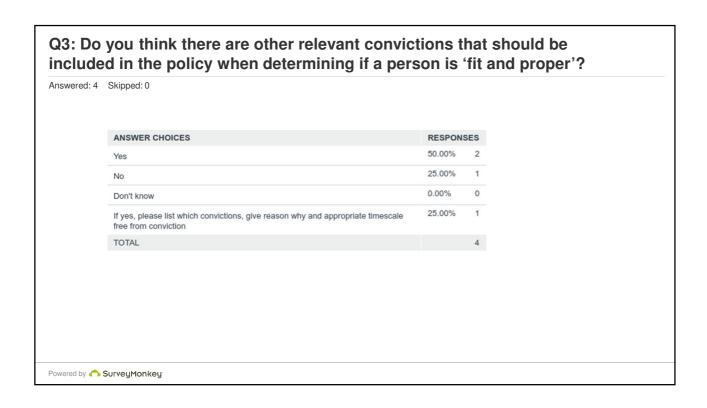


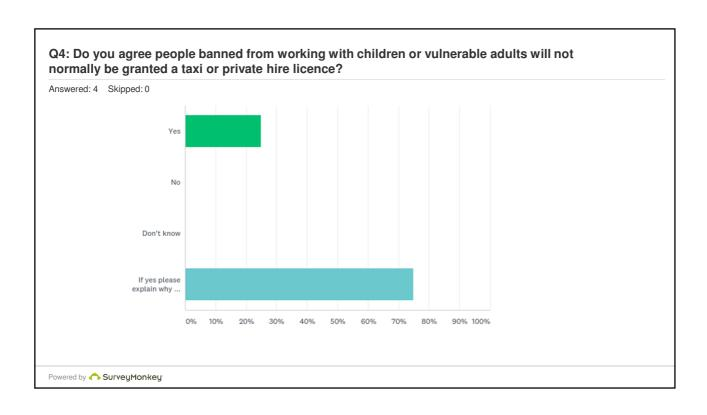
ANSWER CHOICES	RESPONSES	
Reigate and Banstead Borough Council	0.00%	0
Elmbridge Borough Council	0.00%	0
Epsom and Ewell Borough Council	0.00%	0
Guildford Borough Council	0.00%	0
Mole Valley District Council	0.00%	0
Runnymede Borough Council	0.00%	0
Spelthorne Borough Council	0.00%	0
Surrey Heath Borough Council.	0.00%	0
Tandridge District Council	0.00%	0
Waverley Borough Council	100.00%	4
Woking Borough Council	0.00%	0
TOTAL		4

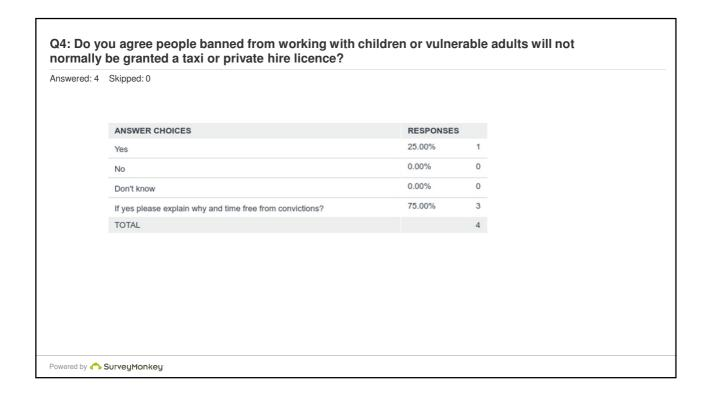


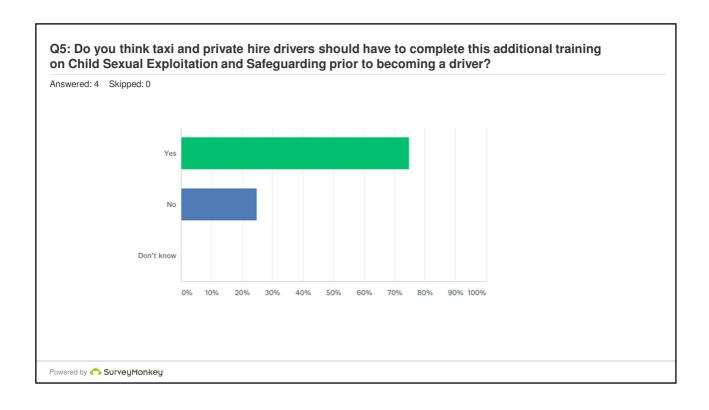


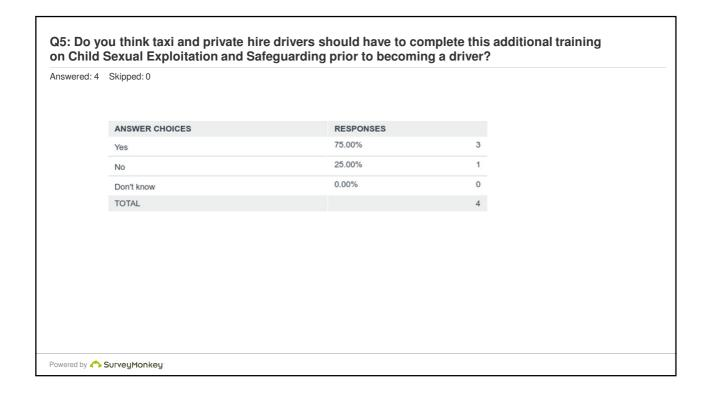


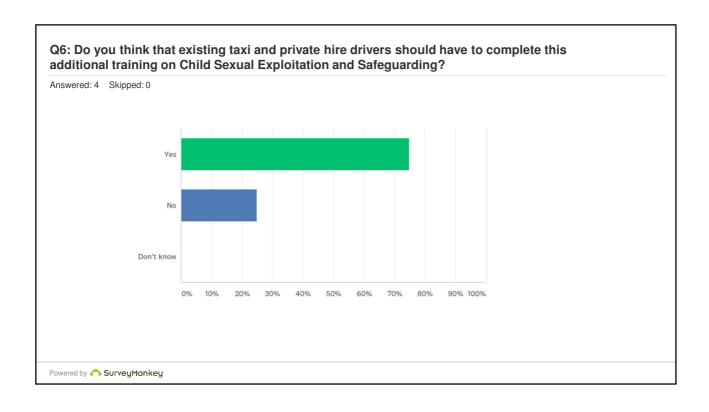


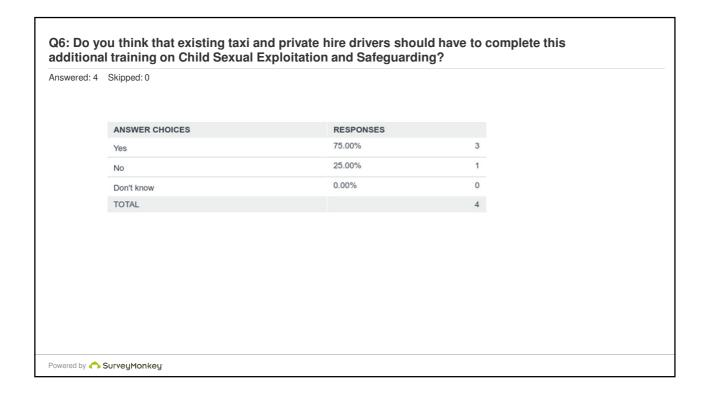


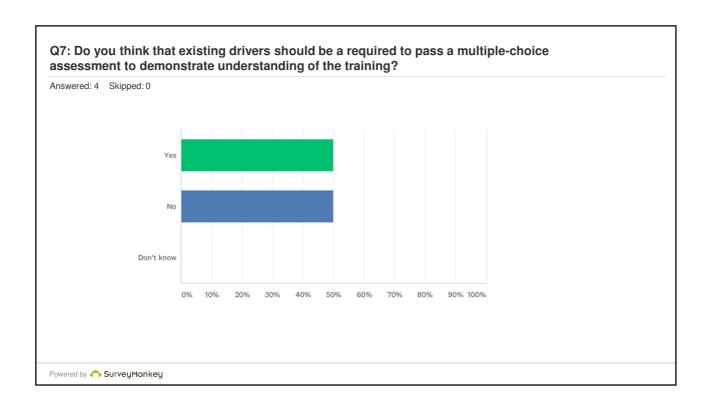


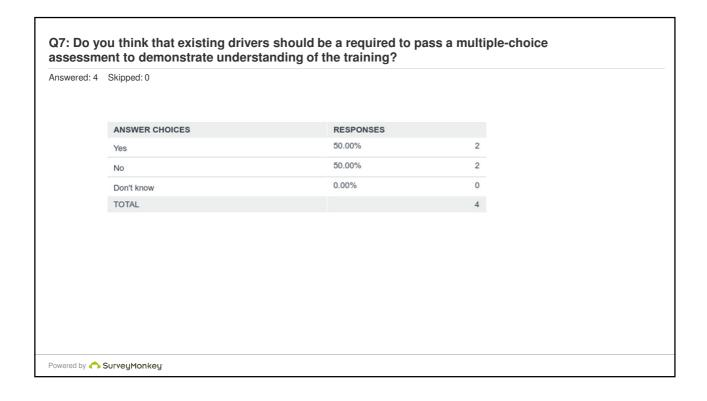


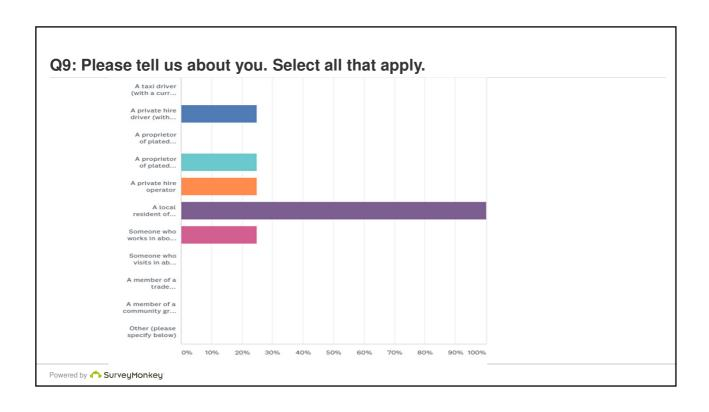






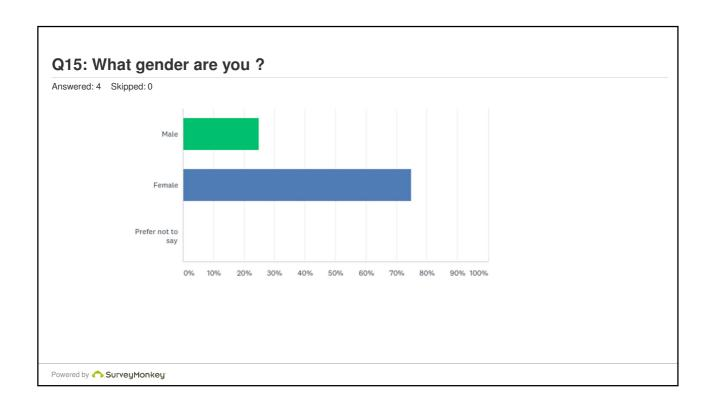




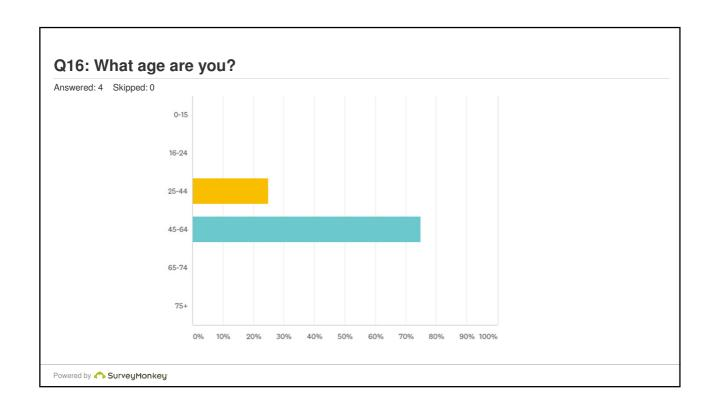


Answered: 4	Skipped: 0			
	ANSWER CHOICES	RESPONSES		
	A taxi driver (with a current licence)	0.00%	0	
	A private hire driver (with a current licence)	25.00%	1	
	A proprietor of plated hackney carriage vehicle	0.00%	0	
	A proprietor of plated private hire vehicle	25.00%	1	
	A private hire operator	25.00%	1	
	A local resident of above Borough	100.00%	4	
	Someone who works in above Borough	25.00%	1	
	Someone who visits in above Borough	0.00%	0	
	A member of a trade association (please specify below)	0.00%	0	
	A member of a community group (please specify below)	0.00%	0	
	Other (please specify below)	0.00%	0	
	Total Respondents: 4			

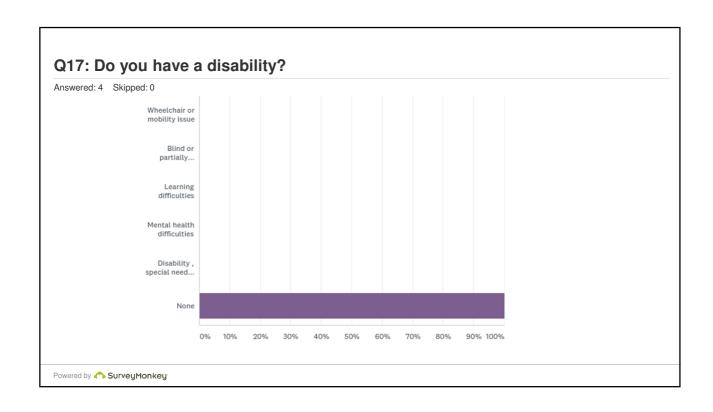
	pped: 4		
At	NSWER CHOICES	RESPONSES	
Or	n the new policy and driver training	0.00%	0
Or	n just the policy	0.00%	0
Or	n just the driver training	0.00%	0
Of	ther	0.00%	0
ТС	DTAL		0
			0



Ariswered: 4	Skipped: 0		
	ANSWER CHOICES	RESPONSES	
	Male	25.00%	1
	Female	75.00%	3
	Prefer not to say	0.00%	0
	TOTAL		4



ANSWER CHOICES	RESPONSES	
0-15	0.00%	0
16-24	0.00%	0
25-44	25.00%	1
45-64	75.00%	3
65-74	0.00%	0
75+	0.00%	0
TOTAL		4



Q17: Do you have a disability?

Answered: 4 Skipped: 0

ANSWER CHOICES	RESPONSES	
Wheelchair or mobility issue	0.00%	0
Blind or partially sighted	0.00%	0
Learning difficulties	0.00%	0
Mental health difficulties	0.00%	0
Disability , special need or medical condition not listed	0.00%	0
None	100.00%	4
TOTAL		4

Powered by SurveyMonkey